





 $\label{lem:conservation & Development Area} Berkshire-Pioneer Resource Conservation \& Development Area\\ GDS Associates$ 

MASSACHUSETTS DEPARTMENT OF AGRICULTURAL RESOURCES

MASSACHUSETTS FARM ENERGY PROGRAM

USDA NATURAL RESOURCES CONSERVATION SERVICE

Amherst, Massachusetts · 2012

#### MASSACHUSETTS FARM ENERGY GUIDES BY FARM SECTOR

This guide is part of a series of farm energy Best Management Practice guides, available for the following sectors and topic areas:



**Dairy Farms** 



Greenhouses



Maple Sugaring



**Orchards & Vegetable Farms** 



Renewable Energy



# BEST MANAGEMENT PRACTICES FOR ORCHARDS & VEGETABLE FARMS

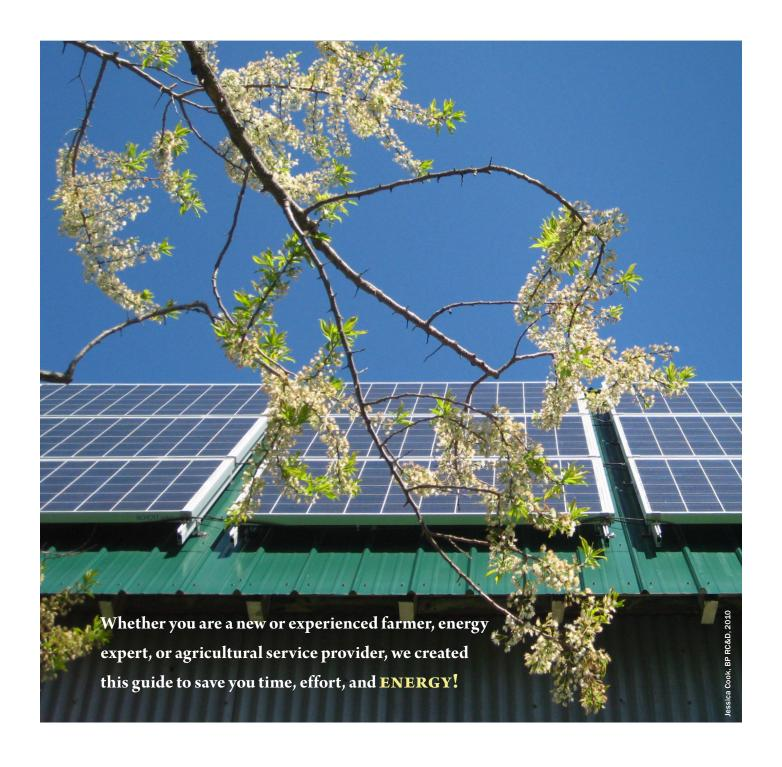
In this guide, you will find the following best management practices:



**High Efficiency Refrigeration** 



Lighting



# **Welcome** to the Massachusetts Farm Energy Best Management Practices Guide

#### Practical solutions & entry points

This guide is about practical steps you can take immediately, with a focus on the most common and cost-effective equipment upgades and systems currently available for farms in our region.

For farmers who are managing a constant flow of weather events and day-to-day business needs, we offer an entry point to on-farm energy savings and renewable systems that make use of the technical skills and systems-thinking of our local community.

#### Thinking of systems from the start

The farm energy guide is organized by sector, focusing on retrofits that work for existing farming operations. However, farmers can also apply the guidance provided in these pages to incorporate energy issues into the planning and initial design stages of new agricultural businesses.

There is an increasing amount of interest in energy among the state's farmers, and examples in this guide can provide a launchpad for more innovative energy systems in the future.

The goals of these energy best management practices are to:

#### STRENGTHEN FARM BUSINESSES

by lowering operating costs, reducing labor, and increasing profits over time.

#### REDUCE ENVIRONMENTAL IMPACTS

of the agricultural sector, with a focus on lowering carbon emissions.

#### HELP FARMS TRANSITION

into the next generation by utilizing efficient technology and forward-thinking design.

# Sometimes you just need a place to start— —based on good information and solid economics.

We hope that by breaking things down by process or technology—looking at average savings and commonly recommended measures—we offer readers a place to start their projects.

We know for many farms economic feasibility is the first question when it comes to on-farm energy projects—is the investment worthwhile?

We have highlighted estimated payback periods in the following pages, identifying the number of years an upgrade will take to pay for itself.

While we calculate the dollar savings in fossil fuels or other energy sources, it's important for you to consider other benefits on the farm, such as reduced farm labor or increased sales resulting from greener systems.

The examples in this guide are drawn from real life, based on averages across farms in Massachusetts who have worked with MFEP, so payback numbers are directly applicable to the scale of farms in our region.

#### **Encouraging climate and resources**

Forward-thinking energy policies at the state level have combined with supportive agencies and utility programs, financial incentives, and good partners to provide fertile ground for farm energy projects in Massachusetts.

We are enthusiastic about the energy future of the agricultural community in our region, and acknowledge the motivated farmers who are open to sharing their experiences, the willing auditors, and the proactive installers who are getting projects up and running.

We encourage you to take advantage of these key resources to move ahead with your own farm energy project!

— the Massachusetts Farm Energy Program team

## **Acknowledgements**











This Farm Energy Best Management Practices Guide was compiled and written by GDS Associates, Inc. (GDS) for the Massachusetts Farm Energy Program (MFEP). Specifications and recommendations in this document are based on industry-specific research and informed by the audits and projects implemented with the assistance of the Massachusetts Farm Energy Program (MFEP) between 2008 and 2010.

Funding support for this guide was provided by:

MASSACHUSETTS DEPARTMENT OF AGRICULTURAL RESOURCES (MDAR)
USDA NATURAL RESOURCES CONSERVATION SERVICE (NRCS)

MFEP Advisors:

JESSICA COOK Massachusetts Farm Energy Program Manager, Berkshire-Pioneer RC&D

GERALD PALANO Renewable Energy Coordinator, MDAR

DARLENE MONDS Berkshire-Pioneer RC&D Coordinator, NRCS

Authors:

 $\textbf{GDS ASSOCIATES:} \quad \textbf{Adam Laurent, Jennifer Brinker, Erin Wilichowski,}$ 

Matt Siska, Kate St. Clair and Brenda Jessen

Massachusetts Farm Energy Program c/o Berkshire-Pioneer RC&D, 9 Research Drive Suite #5, Amherst, Massachusetts 01002 413-256-1607 • www.berkshirepioneerrcd.org/mfep


© 2010, 2012 by the Massachusetts Farm Energy Program. All rights reserved. First edition 2010. Second edition 2012. Amherst, Massachusetts 01002.

Design and layout by Catherine Ulitsky, NRCS. Text set in Arno Pro and Franklin Gothic.

The U.S. Department of Agriculture (USDA) prohibits discrimination in all of its programs and activities on the basis of race, color, national origin, age, disability, and where applicable, sex (including gender identity and expression), marital status, familial status, parental status, religion, sexual orientation, political beliefs, genetic information, reprisal, or because all or part of an individual's income is derived from any public assistance program. (Not all prohibited bases apply to all programs.) Persons with disabilities who require alternative means for communication of program information (Braille, large print, audiotape, etc.) should contact USDA's TARGET Center at (202) 720-2600 (voice and TDD).



Introduction1
Environmental Impact of Energy Use2
Economic Benefits of Energy Savings2
About the Massachusetts Farm Energy Program3
Best Management Practices for Orchards & Vegetable Farms5
High Efficiency Refrigeration7
Lighting15
Next Steps25
Funding Opportunities for Massachusetts Farm Energy Projects27
Energy Efficiency Financial Resources28
Renewable Energy Financial Resources30
Disclaimers35
Energy and Fuel Prices35
Notes
References38



The Massachusetts Farm Energy Best Management Practices Guides provide the Commonwealth's agricultural community with resources and methods to reduce energy use and produce renewable energy on farms. These recommended on-farm energy upgrades improve farm viability and minimize the environmental impact of the agricultural industry in Massachusetts by reducing energy consumption, operating costs, emissions, and dependence on fossil fuels.

These guides focus on conventional energy best management practices (BMPs)—cost-effective practices that offer significant environmental and economic benefits—for the four primary agricultural sectors represented in the Commonwealth: greenhouses, dairy farms, orchards and vegetable farms, and maple sugaring. They also cover considerations for on-farm renewable energy options, including wind, solar thermal, solar photovoltaic and biomass.

This document aims to be a practical resource for farmers and service providers alike, organized to help readers understand farm energy use, evaluate potential equipment upgrades, and prioritize energy efficiency and renewable energy applications. These recommendations can also be used to inform policy, technical assistance programs, and government agency and public utility cost-share programs for energy efficiency and renewable energy on farms.

The information in this guide is based on industry-specific research and Massachusetts Farm Energy Program (MFEP) data from more than fifty energy projects implemented between 2008 and 2010. For applications not covered in this document, additional information can be found by contacting MFEP.

1



#### **Environmental Impact of Energy Use**

Energy conservation and renewable energy systems on farms can help reduce the use of fossil fuels and related greenhouse gas emissions, and mitigate the contribution of Massachusetts agriculture to point-source pollution and global climate change.

Massachusetts' farmers can set an example for other industries in the region by making viable business decisions that improve operations and profitability while reducing negative environmental impacts of "business as usual."

MFEP's experience illustrates farms' improved environmental performance—through reduced carbon dioxide emissions—as a result of energy efficiency and renewable projects.



#### **Economic Benefits of Energy Savings**

New England farmers pay 23-56% higher rates for energy resources than the U.S. average. As farmers identify the source of their energy demand and make improvements to their systems, they can reduce their dependence on fossil fuels and improve their bottom line. MFEP's work with has assisted farmers do exactly that, thus having a direct impact on the financial viability of many Massachusetts farms.

The average net income of a Massachusetts farmer is just over \$12,000 according to the National Agricultural Statistics Service. At the same time, average annual energy savings from farm energy efficiency projects facilitated through MFEP average out at \$12,000 per farm in 2009–2010, thus making energy efficiency improvements a sound business decision that can have a significant impact on overall farm viability. The economic benefit of these savings is further multiplied as farmers reinvest in the local economy in a variety of ways as they maintain and build their businesses.

It is important to note that energy projects result in different rates of financial returns for farms, either through reduced energy use or offsetting fossil fuel use with renewable energy. Renewable projects can work out favorably in terms of overall return on investment for farms, particularly with the support of grant and payment programs. However, efficiency projects save 2.5 times more energy on average than renewable systems replace per dollar invested.



### **About the Massachusetts Farm Energy Program**

#### What is the Massachusetts Farm Energy Program?

The Massachusetts Farm Energy Program (MFEP) is a fullservice program for technical and financial assistance for farmers and agricultural businesses. It is a statewide collaborative effort, bringing together federal, state, industry, and private support to streamline resources available to Massachusetts farmers in order to:

- 1. increase on-farm energy conservation and efficiency,
- promote alternative and renewable energy strategies for on-farm energy generation,
- 3. improve farm viability by reducing energy consumption and costs, and
- 4. reduce agricultural greenhouse gas emissions.

MFEP has offered a range of services to the farming community, including technical assistance, audits and consultations, financial incentives, and facilitation to leverage funds to bring projects from initial concept to implementation.

MFEP is a joint project of the following partners:

 $\label{eq:massachusetts} Massachusetts Department of Agricultural Resources (MDAR) \\ www.mass.gov/agr$ 

USDA – Natural Resources Conservation Service (NRCS) www.ma.nrcs.usda.gov

 $\label{lem:Berkshire-Pioneer Resource Conservation \& Development Area (BPRC\&D) \\ www.berkshirepioneerrcd.org$ 

#### Why MFEP?

Electricity and fossil fuel costs have increased by approximately 30% in the last few years. The impact on farms has meant a dramatic increase in costs related to power, refrigeration, heating, ventilation, lighting, transportation, fertilizer, and feed. Rising energy costs reduce profit margins for all farmers and directly threaten the viability of farms across the Commonwealth.

The agricultural community has not maximized energy savings in part due to challenges in navigating an ever-changing landscape of support programs. MFEP streamlines these resources and provides direct technical assistance through energy audits, renewable energy assessments, and incentives for implementation of audit recommendations, including those recommended by public utility programs.

As a result of complex partnerships between farm business owners, government agencies, for-profit practitioners, and public programs, farm energy upgrades are contributing to the region's environmental goals and stability and resilience of our agricultural communities.







### **Best Management Practices for Orchards & Vegetable Farms**

Orchards and vegetables are a key part of the diverse agricultural economy in Massachusetts, with an annual commodity worth of \$59,000,000 for vegetables, melons, potatoes, and sweet potatoes, and \$100,623,000 for fruits, tree nuts, and berries according to 2007 census data.

The first step in proper energy management is to learn about best practices. This handbook will help you consider which energy efficiency upgrades are applicable to your farm.

The second step is to consider an energy audit. An energy audit can help determine which energy efficiency measures will be most useful for your growing operation, based on existing conditions and equipment. The audit will point out the major energy users and ways to save money through energy conservation and efficiency.

For orchards, and fruit and vegetable farms, refrigeration and lighting are major sources of energy use, along with other miscellaneous equipment. Refrigeration typically uses the most energy and should be the highest priority, followed by lighting upgrades.



**Refrigeration:** There are low-to-no-cost ways to save energy such as regularly cleaning evaporator and condenser coils and having an annual tune-up for refrigeration systems. Accumulated dirt and dust on coils can result in a reduction of heat transfer, lowering the efficiency of the equipment.

By following the recommendations in the *High Efficiency Refrigeration* section, it is possible to cut electricity usage by 35% or more by replacing old refrigeration units. Due to the wide range of refrigeration systems, recommendations may not be applicable for all systems. An energy audit is highly recommended for refrigeration systems, especially older systems and seasonal operations, to determine potential savings and applicability.



**Lighting:** Easy energy savings can be achieved by changing out any old screw-in incandescent bulbs with compact fluorescent lamps (CFLs). Motion sensors or photosensors can be an inexpensive way to conserve energy by preventing lights being on when not in use. Also consider retrofitting or replacing T-12 light fixtures with HPT-8 lamps and electronic ballasts.

Payback for lighting is highly dependent on annual hours of use, so first priority should be to replace old fixtures that are used the most. There are many different types of lighting options for different types of facilities and ceiling heights. An energy audit can help determine the payback and what type of lighting is appropriate.



Crop storage during colder months can make use of outdoor air temperatures to reduce the runtime on mechanized refrigeration.



### **High Efficiency Refrigeration**

#### At a Glance:

- ► Energy efficient refrigeration can save 20%-35% on energy costs
- ► High efficiency refrigeration improvements and/or heat recovery often have a short payback



Refrigeration is used on orchards and vegetable farms to slow the metabolism and preserve the quality of perishable horticultural products. Storage requirements for different types of fruits and vegetables vary and it is important to understand the specific storage needs of the products being stored.

Generally, cold storage is grouped into one of two categories:

**Refrigerated Storage:** The internal temperature is regulated using mechanical refrigeration (can be supplemented with outside air), and humidity levels may or may not be controlled. There is no specific control over oxygen, nitrogen or carbon dioxide levels.

**Controlled Atmosphere (CA):** CA is a type of old storage in which oxygen, carbon dioxide, and nitrogen concentrations are regulated, in addition to temperature and humidity. In Massachusetts, CA storage is often used for the storage of apples.

Cold storage on orchards and vegetable farms is often sized to meet the large demand periods of loading during harvest season. Once field heat has been removed, refrigeration capacity can be reduced by as much as 80% to 90%.

As an example, a storage system may require 16 tons of cooling capacity just to meet the loading period that occurs over 8 days, yet use less than 3 tons cooling capacity throughout the rest of the storage season. In this case, installation of a 3-ton system will not allow rapid field heat removal and risks product spoilage.



### Components of High Efficiency Refrigeration







Components of high-efficiency refrigeration: Energy efficient lighting (top), high efficiency fan motors (center), and foam insulation (bottom).

- ► Energy Efficient Lighting: T-8 fluorescent lighting has proven to use about 75% less energy than incandescent lighting.
- Energy Efficient Compressors: Scroll compressors, linear compressors, and the addition of electronic expansion valves are all ways to achieve better refrigeration compressor energy efficiency when compared to older reciprocating compressors. Variable speed refrigeration systems are available which accommodate the variable demand which occurs between loading and storage seasons.
- ► Floating Head Pressure: Allowing the head pressure of the compressor to float at lower ambient temperatures will decrease the load on the compressor.
- High Efficiency Fan Motors: Removing heat from the compressor system has become more efficient with use of electronically-commutated motors (ECM), and improved fan design.
- Insulation and Heat Loss Design: Adding gaskets to doors and openings, thick wall and ceiling insulation, and foam-in place rather than fiber insulation improve energy efficiency.
- Improved Defrost Methods: Heat recovery from refrigerant gas may be used in modern defrost methods to melt freezer frost as well as to evaporate condensate from refrigeration defrost. Defrost controls have replaced standard timers, and operate according to the temperature of the unit allowing for complete defrost only when needed.
- Heat Recovery Condensation Control: Rather than electric resistance heat, heat recovery from refrigerant gas can be used under the surface of door openings and around the door seal to prevent sweating.
- Improved Condensate Drains: These drains prevent infiltration heat loss.
- ► Heat Recovery for Space or Water Heating: Utilize heat from refrigeration compressors to pre-heat water and/or provide space heating.
- Outside Air Economizers: During the winter months, outside air economizers can be used for cooling in lieu of mechanical refrigeration systems.




# **Application & Limitations**

Energy efficiency may be gained through a variable-load cooling system with high efficiency compressors which run according to cooling demand.

Efficiency gains are also possible through installing and maintaining insulation levels of at least R-25 for walls and R-30 for ceilings.  $^{\circ}$ 

Not all models are easy or cost-effective to retrofit with the recommended efficiency upgrades. Consider the life expectancy of the refrigeration system and weigh retrofit costs against the cost of purchasing a new energy efficient model. An energy audit can help you with this decision process.

Using heat recovery from refrigeration compressors for water heating makes the most sense in applications where there is hot water or space heating demand throughout the year.



# **Orchards & Vegetable Farms**



#### Minimum Standards & Recommendations

- ▶ It is recommended to consider the cost-to-operate when making a purchase decision. The operating cost of refrigeration is often greater than the up-front cost of the purchase. So, if a standard model has a lower initial cost than a high efficiency model, the standard models operating cost will likely be much higher, resulting in a much higher life cost over the life of the refrigerator unit.
- ▶ It is recommended to complete annual or semi-annual maintenance in order to maintain the efficiency and increase the longevity of refrigeration equipment. A refrigeration professional will often have the required equipment, such as appropriate lubricants and metering devices, to perform routine maintenance.
  - Refrigeration maintenance includes cleaning condenser coils (possibly pressure cleaning and degreasing), cleaning condensate lines, checking gaskets, wiring, refrigerant levels, monitoring thermostat operation and temperature cycling, and checking defrosting mechanisms.
- ▶ Heat recovery for space heating is recommended at facilities that use warehouse-size refrigeration and have space heating needs. Heat can be recovered from the condenser units and cycled to in-floor heating systems or through heat exchangers into forced air heating systems.



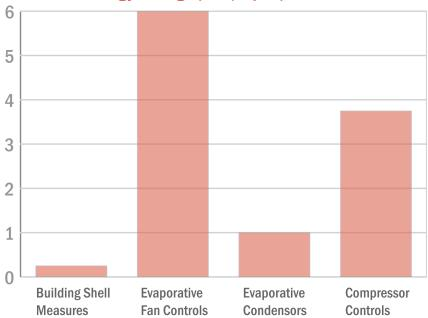


### **Energy Savings**

The energy savings and offset of electrical production achieved by implementing high efficiency refrigeration and/or heat recovery will result in a reduction of greenhouse gas (GHG) emissions, reducing the environmental footprint of the farm.

The table below illustrates the relative potential of energy savings for several common measures from a sample facility:<sup>3</sup>

## Potential Energy Savings (kWh/sq. ft.)



The savings potential for each individual measure depends strongly upon the length (months) of storage and the condition of the existing equipment and building shell.

An energy audit is advised to determine actual savings and a quoted price for any upgrades should be obtained to determine a payback for installing an energy efficiency measure.

#### **Economic Benefits**

Cost-effectiveness for different efficiency measures is best illustrated with a simple example of a typical operation in Massachusetts.

Consider a sample cold storage facility with the following characteristics:

- ▶ 1,500 square feet; 6-inches of spray foam insulation throughout
- ► Used 8 months per year (September to April) for refrigerated (non-CA) storage; storage temperature of 34°F; accessed frequently
- ► Two (2) 10+ year old standard reciprocating compressor units, each 3.0 HP
- Two (2) 10+ year old evaporators each with a 1/3 HP single pole motor
- No efficiency upgrades have been made

For this sample facility, a number of efficiency measures could be implemented.

#### Approximate Costs, Savings and Simple Payback for Refrigeration Measures<sup>4</sup>

Efficiency Measure	Cost Savings	Project Cost	Simple Payback
Replace Evaporator Fan Motor with ECM Motor (Electronically Commutated Motor)	\$221	\$245	1.1 years
Floating Head Pressure Controls	\$393	\$734	1.9 years
Install Scroll Compressors upon failure of existing compressors	\$389	\$996 (Incremental cost)	2.6 years
Outside Air Economizer	\$926	\$3,500	3.8 years
Evaporator Fan Motor Controls	\$301	\$2,254	7.5 years



# **Economic Benefits (continued)**

As discussed in the preceding example, the cost-effectiveness of various refrigeration measures is strongly dependent upon the length of storage, and condition and level of control over the existing refrigeration equipment.

There are likely to be a number of cost-effective efficiency improvements for old and poorly maintained refrigeration equipment that is used more than six months per year.

For additional approximations of the cost-effectiveness of various energy efficiency measures, refer to the *Codes and Standards Enhancement Initiative* (*CASE*) completed in 2008 for the California Energy Commission for energy efficiency standards for refrigerated warehouses.<sup>5</sup>



Massachusetts Farm Energy Best Management Practices 13







Seasonal cold storage should be assessed to determine cost-effective energy upgrades. Shortterm refrigeration and limited lighting use affect payback periods.



# Lighting

#### At a Glance:

- ▶ Recommended lighting upgrades can use 40–80% less energy
- ► New lamp types offer better quality light, longer lamp life, and lower operating costs
- ▶ Be sure to dispose of bulbs properly. Visit: epa.gov/bulbrecycling



CFLs use 75% less energy in farmstands, packing sheds, and storage areas.



#### Individual Edison Style Light Bulbs

Used for over 100 years and most common in older facilities, the Edison style incandescent lights bulbs are very inefficient, converting only 5-10% of the used energy to light, with the rest wasted as heat. They also have a short life span (600-2,000 hours).

It is recommended to replace these with Energy Star certified compact fluorescent lamps (CFLs). CFLs are an easy and direct replacement for incandescent bulbs. They use 75% less energy and have a life span of 6,000–10,000 hours (6–10 times longer).

Guide to Replacing Incandescent Bulbs with Equivalent CFLs<sup>6</sup>

Incandescent Bulb (Watts)	CFL (Watts)	Light Output (Lumens)	Energy Savings (Lamplife)
40	13	490-510	\$17
60	15	870-950	\$33
75	20	1190-1300	\$42
100	23-27	1500-1690	\$62
120	26-30	1750-1920	\$67
150	32-40	2050-2600	\$70
200	45	2700	\$94
240	55	3600	\$114
300	68	4200	\$117

Energy Star-certified models come with a two-year warranty, have a minimum rated lifespan of at least 6,000 hours, and do not emit an audible noise (which can be common with cheaper CFLs). Also, CFLs come with various temperature ratings and it is important to look on the box before purchasing. They are typically rated for either  $32^{\circ}F$  or  $0^{\circ}F$ . CFLs operating near their rated temperature may take a few minutes to warm up to get to full output.



# Individual Edison Style Light Bulbs (continued)

Cold cathode fluorescent lamps (CCFLs) are also an option in cases where either a dimmable light is necessary or where an extremely long life lamp life is important (rated for 25,000 hours).

They are ideal for applications where reduced maintenance and energy costs are desired (especially in hard to reach lighting installations).



Fluorescent lamps come in a range of colors, measured on the Kelvin scale.

Use the following as a reference guide to pick the right color:<sup>7</sup>

Warm & Soft White	Cool & Bright White	Natural or Daylight	
Standard color of incandescent bulbs	Good for workspaces	Good for reading	
2700K — 3000K	3500K — 4100K	5000К — 6500К	



17



### Low Bay Lighting (< 12 feet)

The most common type of light found with ceilings lower than 12 feet in places such as packing houses, storage areas, shops, potting areas, retail spaces, and coolers are linear fluorescent tubes. They come in two lengths (4-feet and 8-feet) and in different diameters, measured in eighths of an inch. The old standard, found in facilities that have not updated their lighting in the past 5–10 years is the T-12 (1½ inches in diameter) and use magnetic ballasts.

The best practice for low bay lighting is to install CEE certified HPT-8 light fixtures. It is the most efficient and cost feasible lighting application for low ceiling facilities.

The Consortium for Energy Efficiency (CEE) is a nonprofit public benefits corporation that promotes the manufacture and purchase of energy efficient lighting. They provide a listing of certified HPT8 lamps and ballasts for 4-foot, 32-watt T-8 lighting systems and reduced-wattage T8 systems.

State programs such as MassSAVE, implemented through the public utilities, require that new HPT-8 systems be certified by CEE in order to receive incentives. Be sure to check with your electric utility provider to determine if you are eligible for any incentives.

New linear fluorescent fixtures with electronic ballasts have many benefits over the older magnetic ballasts:

- Increased lamp-ballast efficacy (lumens/watt), meaning more light for less energy
- ► High frequency AC operation eliminates the flicker associated with magnetic ballast when ambient air temperatures are cooler
- Quieter operation
- Lamps and ballasts are directly interchangeable with magnetic ballasts

#### High Bay Lighting (> 12 feet)

In facilities with mounting heights greater than 12 feet, the most common type of high bay lighting is the probe start 400 watt metal halide.

The best practice is to install pulse start metal halide (PSMH) or high ceiling fluorescents such as 3- to 6-lamp CEE certified HPT-8 fixtures. The 320 watt PSMH is a common direct replacement for the 400 watt metal halide and will use 25% less energy, have a slightly greater light output, faster warm up/restrike, longer lamp life, up to 50% less light depreciation, and have less color variation.

When deciding between PSMH and HPT-8, work with an expert to consider up-front costs, maintenance, and lighting goals.

Be careful about installing T-5HO (high output) light fixtures with more than four bulbs for high bay lighting due to issues relating to heat buildup in enclosed fixtures.

It is recommended to inquire with the manufacturer about whether the fixture has been temperature tested and rated for the conditions it will be placed in (cold to hot climates) and ensure the warranty will be honored for the given conditions.





#### **Cold Storage Lighting**

For cold storage, consider LED lighting. LED lights are continually improving with increased research and development.

Lights should be third party tested and/or be IES LM-79 and LM-80 certified.

LED lights such as the Hubbell KoolbayTM LED Freezer Luminaire offer many benefits:<sup>8</sup>

- ► Rated for -13°F to 77°F
- Use one third of the energy of a typical HID fixture (150 watts versus 400)
- Has a low BTU output (saving energy on refrigeration costs)
- Low light depreciation (5% at 50,000 hours)
- Instant on (can be used with a photosensor)
- Long life (rated for 60,000 hours)
  means less maintenance

#### **Outdoor Lighting**

Incandescent floodlights and mercury vapor lamps are common in older outdoor lighting and are very inefficient.

It is recommended to replace with high pressure sodium (HPS) lamps. HPS lamps have a high efficacy of about 95 [lumens/watt] compared to 15–20 [lumens/watt] for incandescent floodlights, and 50–55 [lumens/watt] for mercury vapor lamps, using 80% and 40% less energy respectively.

They emit a yellow-orange light and are generally used for outdoor lighting where color differentiation is not important. They require 3 to 5 minutes to warm up, so may not be applicable for instant-on lighting applications.

In typical yard lights about 30% or more of the light goes sideways or up, meaning it is not being used. Consider a full cut-off parabolic reflector such as the Hubbell Skycap to increase the amount of light that reaches the ground (by up to 50%). Using more of the light means it might be possible to use a lower wattage lamp and maintain the same level of illumination.







# Recommendation

#### **Replace Halogen Light Fixtures**

The tungsten-halogen lamp (a type of incandescent lamp) is 15% more efficient than a standard incandescent lamp, but still very inefficient compared to other available lighting.

They can range from low wattage all the way up to 1500 watts. A halogen lamp can be replaced with any of the following depending on the application: CFL, HPT-8, pulse start metal halide (PSMH), or a high pressure sodium lamp.

These light fixtures will reduce energy usage by 60–75% compared to a halogen light.







#### Minimum Standards & Recommendations

- Lighting upgrades are applicable in most cases. Cost-effective upgrades may be more limited if lights have minimal use over the year.
- Install in accordance with national best practices in lighting design such as IESNA recommended practices as well as lighting power densities prescribed by local and state building codes. Follow all local electrical codes.
- ► In areas where fixtures need protection from hazardous parts or from water (including humid locations), install enclosed fixtures with an appropriate Ingress Protection (IP) rating.
  - For more information about the ratings, please refer to: http://en.wikipedia.org/wiki/IP\_Code.
- Choose HPT-8 lamps and ballasts that are CEE certified. It is recommended to choose a high lumen and long life lamp with minimum initial lumens of 3,100 and a rated life of 24,000 hours.
- ► If considering LEDs, it is recommended to purchase fixtures that meet the IESNA LM-79 and LM-80 standards. This is a third-party test that will ensure the LED operates as stated.
  - To verify marketing claims, visit the U.S. Department of Energy sponsored *Lighting Facts Website*, which reports independent LED testing results: www.lightingfacts.com.
- ▶ Be sure to verify the temperature and humidity rating of the light fixture to ensure it will work as designed in the given environment.
- Light levels gradually change as they age. Be sure to change lamps as recommended per the manufacturer to ensure adequate light levels are maintained as designed.
- ▶ Be sure to properly recycle all bulbs as required, including all fluorescent and high intensity discharge (HID) lamps such as metal halides and high pressure sodium (HPS).

For more information about proper recycling visit: www.epa.gov/bulbrecycling.

21

# Orchards & Vegetable Farms

# **Energy Savings**

When upgrading a T-12 system to HPT-8, electricity savings can be as high as 40%. Lighting systems meeting the CEE specifications are generally 10–20% more efficient than standard T-8 systems.

Energy savings of a fixture can be calculated by the following equation:

# Annual Energy Savings [kWh]=

Please note: Contact your public utility for information on conservation incentives for lighting upgrades. Or, find a detailed description of various types of lights and potential energy savings in the Natural Resources Conservation Service (NRCS) online lighting energy self assessment, at: www.ruralenergy.wisc.edu

#### **Environmental Impact & Benefits**

The energy savings and offset of electrical production achieved by implementing energy efficient lighting will result in a reduction of greenhouse gas (GHG) emissions.

Reducing energy use reduces the overall GHG footprint of the farm by minimizing the amount of emissions released from fossil fuel power plants.





#### **Economic Benefits**

The actual savings of installing new light can vary greatly depending on factors such as installed costs and annual hours of use.

To determine a simple payback, take the installed cost and divide by the annual energy savings as determined from the above equation or the online calculator from NRCS.

New light fixtures that contain bulbs with a longer rated life can provide additional savings by decreasing maintenance and labor costs.

It is usually recommended to replace light fixtures when the simple payback is less than 5-7 years.

Typical Costs for Lamps and Light Fixtures<sup>9</sup>

Lamp & Fixture	Cost*
23 watt CFL	\$4
Retrofit, 2 x 4' HPT-8 Lamp and 1 electronic ballast	\$65
2-lamp, 4' HPT-8	\$120
4-lamp, 4' HPT-8	\$140
6-lamp, 4' HPT-8	\$240
320 PSMH	\$250
400 watt HPS	\$200
1000 watt HPS	\$350

<sup>\*</sup>Costs will vary by type of enclosure, manufacturer, installation costs, as well as other factors and should be confirmed if considering a lighting upgrade.

23











Reviewing the Massachusetts Farm Energy Best Management Practices Guide is the first step in reducing energy use and saving money.

Below are some steps to keep in mind for successful energy management:

### 1. Learn about energy conservation, energy efficiency, and renewable energy.

Learning about your energy use and ways to reduce it or supplement it with renewable energy is the first step. There is much information available about reducing energy use as well as case studies of farms that have taken action.

#### 2. Apply for a farm energy audit or renewable energy assessment.

An energy audit can help determine where energy is being wasted by inefficient equipment and practices and can recommend solutions. After reading about energy audits on the Berkshire Pioneer RC&D website, complete an application to apply for an MFEP energy audit or renewable energy assessment. The application can be found at: www.berkshirepioneerrcd.org/mfep/forms/application.php.

#### 3. Apply energy conservation practices.

The easiest and most cost effective method of achieving energy savings is through energy conservation. Energy conservation means using energy wisely and eliminating energy waste, such as running a heater or a ventilation fan when it's not necessary.

### 4. Apply recommended energy efficiency practices.

Energy efficiency means using less energy to produce the same end result. This manual focuses on conventional energy efficiency measures using current applicable technology. Energy efficiency measures should be taken before considering renewable energy. Reducing the amount of energy used is more cost effective than purchasing renewable energy to power inefficient devices.

#### 5. Focus on Time-of-Use management (for cost savings, if applicable).

With proper Time-of-Use energy management, it is possible for agricultural producers to reduce their energy bills. Load demands change dramatically throughout the day, but utility companies must have the capacity to provide enough electricity for on-peak demand (typically aligning with summer months and daylight hours). In order to spread out this peak demand more evenly over the 24-hour day, electric utility companies provide a Time-of-Use (TOU) pricing structure. In a TOU billing structure, kWh prices are increased during on-peak hours and are reduced during off-peak hours to encourage customers to change behavior by using energy intensive equipment outside of peak hours.

#### 6. Install renewable energy.

After the previous steps have been exhausted, renewable energy is the final step. Renewable energy has a much lower environmental impact than conventional sources of energy production and decreases the US dependence on a fossil fuel economy. It also helps stimulate the economy and create job opportunities. Money spent on renewable energy is spent on materials and staff that build and maintain the equipment instead of importing non-renewable fossil fuels. This manual focuses on solar thermal, photovoltaic, wind, and biomass. Other technologies include, but are not limited to, anaerobic waste digesters (biogas), geothermal, and hydro.

## Funding Opportunities for Massachusetts Farm Energy Projects











#### Where to Start-Information & Resources

## Massachusetts Farm Energy Program (MFEP)

www.berkshirepioneerrcd.org/mfep 413-256-1607

MFEP provides technical assistance and funding referrals for farmers looking for financial resources to support energy efficiency or renewables projects. MFEP staff are up-to-date on the evolving funding opportunities and offer an initial one-stop shop for funding resources for farm energy projects.

# Massachusetts Department of Agricultural Resources (MDAR)

www.mass.gov/agr/programs/energy 617-626-1703

MDAR offers energy related grant opportunities through the Ag-Energy Grant Program from May to June of each year, in addition to farm viability and business development grants that may consider energy projects as a component. MDAR also offers support for farms interested in energy efficiency, conservation, and renewables through their renewable energy coordinator position.

More information and technical resources are available online.

### Farm Energy Discount Program

www.mass.gov/agr/admin/farmenergy.htm 617-626-1733

All agricultural ratepayers in Massachusetts enjoy a mandated 10% reduction on their energy bills for electricity and natural gas supplied by public utilities as a result of legislation enacted to restructure the utility industry.

Individual and corporations that are "principally and substantially engaged in the business of production agriculture or farming for an ultimate commercial purpose" are eligible.

A two-page application is available online.

## DSIRE—Database of State Incentives for Renewables and Efficiency

www.dsireusa.org

This online database provides up-to-date resources on financial incentives for renewables and efficiency projects from state and federal sources, many of which are applicable to farm businesses.

## **Installers and Contractors**

Independent equipment installers, dealers, and contractors are a good source of information related to financial incentives for energy projects. Particularly in the case of renewable energy, installers need to track funding programs and realistically estimate how they affect the payback period for the project in order to maintain a competitive advantage in their field.

## **Energy Efficiency Financial Resources | Massachusetts State Resources**

### **Public Utility Energy Efficiency Programs**

Contact your municipal utility company

Customers of investor-owned public utility companies pay into conservation, efficiency, and renewable energy funds and therefore have access to energy efficiency programs. These "public" energy conservation programs are regulated by the MA Department of Public Utilities. Typically utilities offer energy assessments, performed by employees or contractors, as well as financial incentives (cost-share) on cost-effective energy efficiency measures.

There are four investor-owned electric utility companies in Massachusetts: National Grid, NSTAR, Unitil (Fitchburg Gas & Electric), and Western Massachusetts Electric Company. In addition, Cape Light Compact operates the regional energy efficiency program for the Cape and islands. Natural gas companies include Berkshire Gas, Columbia Gas of Massachusetts (formerly Bay State Gas), National Grid (formerly Keyspan Gas), and NSTAR.

For contact information related to farm energy assessments and incentives, look online or call the Massachusetts Farm Energy Program.

#### **Municipal Utilities**

Contact your municipal utility company

Customers that are serviced by the 40 municipal electric and gas utility departments in the state typically do not pay into conservation or renewable energy funds. Some municipal utility companies have developed fee for service audit programs. Contact your individual municipal utility company to see what programs are available.

## Funding Opportunities for Massachusetts Farm Energy Projects









## **Energy Efficiency Financial Resources | Federal Resources**

### USDA-Rural Energy for America Program (REAP)

www.rurdev.usda.gov/BCP\_Reap.html
Contact your local USDA-RD office

USDA-Rural Development (RD) administers competitive grants for energy efficiency and renewable energy projects at 25% of eligible project costs, as well as guaranteed loans, to farmers and rural small businesses.

Energy efficiency project applications to REAP require an energy assessment or audit, and renewable projects require technical reports from installers. Farmers are strongly encouraged to prepare REAP applications during slower seasons on the farm. In addition, MFEP strongly encourages producers to work on preparing the application during slower seasons on the farm.

For more information, look online or contact your local USDA-Rural Development Area Office.

## USDA-Environmental Quality Incentives Program (EQIP)

www.ma.nrcs.usda.gov/programs/airquality/ Contact your local USDA-NRCS office Under the 2008 Food, Conservation and Energy Act the USDA Natural Resources Conservation Service (NRCS) can provide eligible producers with program support through the Environmental Quality Incentives Program (EQIP) to implement cost-effective and innovative practices that improve air quality.

Individuals, groups and entities who own or manage farmland, pastureland or non-industrial forest land are eligible to apply. Producers with an annual minimum of \$1,000 of agricultural products produced and/or sold from their operation are eligible to apply.

In 2009, EQIP provided funding for specific conservation practices related to anaerobic digestion, greenhouse energy screens and horizontal air flow, and cranberry auto-start systems.

## Renewable Energy Financial Resources | Massachusetts State Resources

## Department of Public Utilities (DPU) Net Metering

Contact your local utility company

Net metering for wind, solar and agricultural energy installations encourages public utility customers to install solar panels and wind turbines, by allowing them to earn credit on their electric bills if they generate more power than they need. Farms are also encouraged to install additional renewable technologies such as anaerobic digesters.

Under the Green Communities Act signed by Governor Patrick in 2008, utility companies must compensate their customers for up to two megawatts of excess electricity at the retail rate rather than the lower wholesale rate. Additionally, customers may allocate their credits to other customers.

To find out how you can apply for net metering contact your local eligible utility (NGrid, NSTAR, WMECO or Unitil), or work through your renewable energy installer.

Municipal utility customers planning to install a renewable energy project to produce electricity will need to contact their suppliers to review net metering and interconnection policies.

## Massachusetts Clean Energy Center (MassCEC)

www.masscec.com

617-315-9355

The Green Jobs Act of 2008 created the Massachusetts Clean Energy Center (MassCEC) to accelerate job growth and economic development in the state's clean energy industry. The Renewable Energy Generation division of MassCEC is responsible for supporting renewable energy projects throughout the Commonwealth.

MassCEC has awarded funds to hundreds of businesses, towns, and non-profits for feasibility and/or design and construction of solar panels, wind turbines, biomass systems, hydroelectric systems, and other clean energy systems.

Contact MassCEC to learn about current programs like Commonwealth Wind and Commonwealth Solar.

## Funding Opportunities for Massachusetts Farm Energy Projects











## Renewable Energy Financial Resources | Massachusetts State Resources (continued)

### Renewable Energy Certificates (RECs)

www.mass.gov/eea/energy-utilities-clean-tech/ renewable-energy/rps-aps/

RECs are a means by which the environmental benefits, also known as the renewable attributes, of energy production by eligible renewable energy technologies can be sold to retail electric suppliers (RES) who are required to buy a minimum amount of these attributes to meet Massachusetts' renewable portfolio standard (RPS) requirements. For more details regarding eligible technologies and how prices are determined, refer to the MA Department of Energy Resources (DOER).

### Solar Renewable Energy **Certificates (SRECs)**

www.mass.gov/eea/energy-utilities-clean-tech/ renewable-energy/rps-aps/

The SRECs program is a market-based incentive program to support the development of 400 MW of solar photovoltaic (PV) infrastructure across the Commonwealth. SRECs are a means by which solar energy producers can sell the environmental attributes of solar generation to public utilities which are required to buy a minimum amount to meet Massachusetts' renewables portfolio standard (RPS) requirements. The sale of these certificates allows for a consistent cash flow for a ten-year period.

### Massachusetts State Tax Deduction

www.dsireusa.org

Contact a tax consultant for details

Businesses in Massachusetts may deduct from net income, for state excise tax purposes, the installed cost of renewable energy systems. See DSIRE or contact a tax consultant for more details.

## Renewable Energy Financial Resources | Federal Resources

## USDA-Rural Energy for America Program (REAP)

www.rurdev.usda.gov/BCP\_Reap.html
Contact your local USDA-RD office

The Section 9007 of the 2008 Farm Bill provides funding for renewable energy systems and energy efficiency improvements. USDA-Rural Development (RD) administers these funds and offers competitive grants at 25% of eligible project costs, as well as guaranteed loans, to farmers and rural small businesses.

The annual application deadline is generally in the spring. For more information, look online or contact your local USDA-Rural Development Area Office.

## Business Investment Tax Credit (ITC) and American Recovery and Reinvestment Act of 2009 (ARRA)

www.irs.gov/newsroom/ article/0,,id=206871,00.html

Contact a tax consultant for details

The federal business energy investment tax credit available under 26 USC  $\S$  48, and expanded by the Energy Improvement and Extension Act of 2008 (H.R. 1424) in October 2008 and the American Recovery and Reinvestment Act of 2009 in February 2009, provides tax credits for a range of renewable energy projects, ranging from 10%-30% of the eligible costs of renewable energy projects.

Deadlines: Credit Termination Dates vary by technology, but are generally available for eligible systems placed in service before January 1, 2017 (with the exception of large wind 1/1/13 and biomass 1/1/14).

## Federal Accelerated and Bonus Depreciation

www.dsireusa.org/incentives/incentive.cfm?Incentive\_Code=US06F

Contact a tax consultant for details

Under the federal Modified Accelerated Cost-Recovery System (MACRS), businesses may recover investments in certain property through depreciation.



#### **Disclaimers**

Mention of trade names and products is for information purposes only and constitutes neither an endorsement of, recommendation of, nor discrimination against similar products not mentioned.

Although this guide contains research-based information and the contributors have used their best efforts in preparing this guide, the contributors make no warranties, express or implied, with respect to the use of this guide. Users of this guide maintain complete responsibility for the accuracy and appropriate application of this guide for their intended purpose(s).

In no event shall the contributors be held responsible or liable for any indirect, direct, incidental, or consequential damages or loss of profits or any other commercial damage whatsoever resulting from or related to the use or misuse of this guide.

The contributors emphasize the importance of consulting experienced and qualified consultants, advisors, and other business professionals to ensure the best results.

Project costs presented in this report are estimates only, based upon available pricing information at the time of compiling this report. Actual costs will likely vary due to many different variables.

## **Energy and Fuel Prices**

Energy and fuel prices are constantly fluctuating. Actual prices will affect the economic feasibility of a project. The following energy prices have been used for purposes of the calculations throughout this manual:

- ▶ \$0.15/kWh
- ▶ \$1.10/therm
- \$2/gallon propane (LP)
- ▶ \$2.5/gallon fuel oil
- \$200/full cord of wood (measured as 4' x 4' x 8')

For more information, contact the Mass Farm Energy Program at Berkshire-Pioneer RC&D: www.berkshirepioneerrcd.org/mfep or 413-256-1607.



### **Notes**

- 1. Derived from Figure 8 in Northeast Regional Agriculture Engineering Service's Refrigeration and Controlled Atmosphere Storage for Horticultural Crops, 1990.
- 2. Pacifica Gas and Electric Company, Final Report Refrigerated Warehouses (Title 24 Building Energy Efficiency Standards), 2007.
- 3. Pacifica Gas and Electric Company, Final Report Refrigerated Warehouses (Title 24 Building Energy Efficiency Standards), 2007.
- 4. Pacifica Gas and Electric Company, Final Report Refrigerated Warehouses (Title 24 Building Energy Efficiency Standards), 2007.
- 5. Pacifica Gas and Electric Company, Final Report Refrigerated Warehouses (Title 24 Building Energy Efficiency Standards), 2007.
  - 6. Focus on Energy, Compact Fluorescent Lighting on Farms, 2007.
  - 7. Data and concept from the Focus On Energy program.
- 8. Hubbell Lighting. KoolbayTM LED Freezer Luminaire. Available at: http://www.hubbellindustrial.com/content/resources/koolbay/index.php
- 9. Taken from Compact Fluorescent Lighting on Farms. Focus on Energy. Available at: http://www.focusonenergy.com/files/Document\_Management\_System/Business\_Programs/cflsonfarms\_technicalsheet.pdf

### References

- Badger, Chris. (2009). Measure Savings Algorithms and Cost Assumptions. Burlington, VT: Efficiency Vermont. Retrieved September 14, 2010 from http://www.veic.org/Libraries/Resource\_Library\_Documents/EVTTRM\_VEICWebsite.sflb.ashx
- Beard, Richard. (2010). Energy Efficient Refrigeration for Farms. Retrieved September 14, 2010 from University of Massachusetts Extension for Agriculture website: http://www.extension.org/pages/Energy\_Efficient\_Refrigeration\_for\_Farms
- Focus on Energy. (2006). Controlling Energy Costs in Lodging Businesses. Retrieved September 14, 2010 from: http://www.focusonenergy.com/files/Document\_Management\_System/Business\_Programs/lodgingenergycosts\_factsheet.pdf
- Hubbell Lighting provides technical data on cold storage LED lighting technology: http://www.hubbellindustrial.com/content/resources/koolbay/index.php.
- Northeast Regional Agriculture Engineering Service. (1990). Refrigeration and Controlled Atmosphere Storage for Horticultural Crops. Figure 8.
- Pacifica Gas and Electric Company. (2007). Final Report Refrigerated Warehouses (Title 24 Building Energy Efficiency Standards). California Energy Commission. Retrieved September 14 2010, from http://www.energy.ca.gov/title24/2008standards/prerulemaking/documents/2007-02-26-27 workshop/

#### MASSACHUSETTS FARM ENERGY PROGRAM

c/o Berkshire-Pioneer RC&D
9 Research Drive Suite #5 Amherst, Massachusetts 01002
413-256-1607
www.berkshirepioneerrcd.org/mfep



